

# NORRHYDRO GROUP PLC FINANCIAL REPORT

1 January - 31 December 2024

Business number: FI21446562 Ratavartijankatu 2, 96100 Rovaniemi - Finland





## Financial report

Board	of	<b>Directors</b>	report
-------	----	------------------	--------

Auditor's report.

Profit and financial position	17
Key financial figures	18
Norrhydro's financial targets and strategy	20
Research and development	21
Near-term risks and business uncertainties	22
Personnel	23
AGM and current Board authorisations	24
Board of Directors, management and auditors	25
Trading with the company's shares and shareholders	
Information for shareholders and capital repayment proposal	
Estimate of probable future development and guidance for 2024	
Events after the financial year	29
Consolidated financial statements 2024	
Consolidated income statement	30
Consolidated balance sheet	31
Consolidated cash flow statement	32
Notes to the consolidated financial statements	33
Parent company financial statements 2024	
Parent company income statement	40
Parent company balance sheet	41
Notes to the parent company financial statements	42
Signatures to the financial statements and the Board of Directors' report	

This document is a translation of Norrhydro's official financial statements for 2024. In case of discrepancy, the original Finnish version is valid.

List of accounting journals, receipt types and archiving methods...





# Board of Directors' report

Norrhydro Group Plc and its group companies (hereinafter referred to as "Norrhydro") are a Finnish forerunner in motion control and one of the leading providers of energy-efficient linear motion solutions and hydraulic cylinders in the Nordic countries. The company specialises in designing and manufacturing high quality, customer-specific and energy-efficient linear motion solutions and hydraulic cylinders.

After the annual general meeting the Board of Directors held its organizational meeting and elected Juhani Kangas as Chairman of the Board. Kauppaneuvos (Finnish honorary title) Juhani Kangas has previously been the Chairman of the Board of Norrhydro Group Oyj for a long time and is the company's second-largest shareholder. The company's majority owner and Member of the Board Yrjö Trög continued as CEO during the 2024 financial year.

"Despite the company's exceptionally challenging year, we have remained committed to investing in the product development of our digital business and have successfully acquired new customers in both our traditional and digital cylinder business.

We have reached the maturity phase for our NorrDigi MCC and EMA products and will transition to their commercialization in 2025, as interest in these products has been strong, and we have great confidence in their growth potential. The transition enables us to shift from intensive product development toward more accelerated marketing and sales.

At the same time, we remain a trusted partner for our customers, supporting their success in an evolving business environment. Our outlook for the future is positive, and we are ready to seize the opportunities ahead." says CEO Yrjö Tröq.





# Turnover, profit and financial position

In 2024, Norrhydro's net sales decreased by 20.2% compared to the previous financial year.

Net sales for the financial year was EUR 24,228 thousand (previous year EUR 30,365 thousand) and balance sheet total was EUR 23,955 (25,365) thousand.

Norrhydro's EBITDA was EUR 1,258 (1,055) thousand and operating profit was EUR -85 (-258) thousand. EBITDA margin was 5.2 (3.5) per cent and EBIT margin -0.3 (0.8) per cent. Norrhydro's operating result was -1,321 (-1,443) thousand euros. Return on capital employed was -0.45 (-1,26) per cent in the past financial year.

Norrhydro's liquidity measured by the Current Ratio was 1.09 (1.14) and measured by the Quick Ratio 0.21 (0.29). Norrhydro's cash flow from operating activities improved from the comparison period and was EUR 878 (306) thousand. Efficient working capital management improved the operating cash flow for the financial year.

During the comparison period, the change in working capital was primarily driven by a significant reduction in short-term liabilities, as well as the optimization and reduction of inventory levels.

Solvency measured by the equity ratio was 33.2 (35.0) per cent. The company's large investments in the new production facility, machinery and equipment in recent years have affected solvency, and with the repayment of investment loans, the company aims for a level of 50 per cent in equity in the next few years. Consecutive loss-making financial years in 2024 and 2023 have also contributed to weakening the company's solvency.

The amount of interest-bearing liabilities at the end of the financial year was EUR 10,162 (11,033) thousand. Some of the covenant terms and conditions of the Group's financial loans have been breached at the end of the financial year, and the company has received waivers from its financiers after the end of the financial year, according to which financial loans will not be collected prematurely by financial institutions and financing terms will not be changed.

Norrhydro's investments in 2024 focused on product development and totalled EUR 1,313 (1,620) thousand. The investments were mainly financed by income financing. Machinery and equipment investments amounted to EUR 180 (583) thousand, R&D expenses to EUR 700 (912) thousand and investments in patents and other intellectual property rights to EUR 35 (69) thousand





## Key financial figures

Thousand euros	2024	2023	2022
Turnover	24,228	30,365	29,705
Change in turnover	-20.2 %	2.2 %	20 %
EBITDA*	1,258	1,055	1,697
EBITDA, %	5.2 %	3.5 %	5.7 %
Adjusted EBITDA		2,327	-
Adjusted EBITDA, %		7.7 %	-
Operating profit *	-85	-258	825
Operating profit, %	-0.3 %	-0.8 %	2.8 %
Profit for the financial period *	-1,321	-1,443	43
Profit for the financial period, %	-5.5 %	-4.8 %	0.1 %
Adjusted profit for the financial period		-171	-
Adjusted profit for the financial period, %		-0.6 %	-
Cash flow from operating activities	878	306	-528
Return on investment, %	-0.45 %	-1.26 %	4.2 %
Return on equity, %	-15.72 %	-14.7 %	0.4 %
Equity ratio, %	33.2 %	35 %	38.3 %
Current ratio	1.09	1.14	1.53
Quick ratio	0.21	0.29	0.53
Earnings per share, undiluted, €	-0.120	-0.133	0.004
Earnings per share, diluted, €	-0.112	-0.125	0.004
Adjusted earnings per share		-0.016	-
Net interest-bearing liabilities	9,594	9,638	7,990
Net gearing	120.9 %	108.6 %	74.7 %
Personnel at the end of the period	151	168	175

<sup>\*</sup>The company has booked the non-recurring deduction for the obsolescence of inventories and the ramp-up cost of a new production facility, a total of EUR 1,074 thousand.









## Norrhydro's financial targets and strategy

## GROWTH IN TURNOVER ORGANICALLY AND THROUGH SELECTED ACQUISITIONS

Norrhydro's aim is to increase turnover organically and through acquisitions. The target is to achieve profitable growth and a turnover of more than EUR 70 million by 2028. Growth is sought alongside the international expansion of the cylinder business by increasing the share of globally marketed digital solutions to over 30 per cent of turnover. In terms of the cylinder business turnover, the company aims to achieve a compound annual growth rate (CAGR) of approximately 10 per cent between 2020 and 2028

#### **EXPANSION INTO NEW GEOGRAPHICAL MARKETS**

Norrhydro's business consists of two pillars: the profitable hydraulic cylinder business with steady cash flow and innovative digital solutions that include the NorrDigi® MCC and NorrDigi® EMA motion control systems. According to company's strategy, Norrhydro will seek opportunities to expand into new geographical markets through the commercialisation of the digital solutions, although new markets for traditional hydraulic cylinders are also being sought, mainly in Scandinavia as well as Northern and Central Europe.

Norrhydro seeks strong growth through the company's digital solutions. The NorrDigi MCC motion control systems, which combine artificial intelligence and digitalisation, represent advanced global technology that saves energy and significantly reduces emissions. Almost oil-free NorrDigi EMA -electromechanical actuator is environmentally friendly and energy-efficient alternative to hydraulic cylinders.

The development of digital products focuses on the energy efficiency of linear motion, precise system control, and seamless integration into customers' systems. The industrial-scale launch of NorrDigi products is planned for 2025, during which the company will expand the offering of the NorrDigi MCC system to new customers and market segments. The company believes that the NorrDigi MCC system, together with the NorrDigi EMA electric cylinder, has the potential to revolutionize the entire industry.

## EXPANDING TECHNOLOGICAL KNOW-HOW AND PRODUCTION CAPACITY

Norrhydro aims to renew the mobile machinery and equipment industry with its innovations. Norrhydro is the technology leader in its field, for whom patented solutions and in-house product development bring a decisive competitive advantage. The company continues its close development cooperation with leading equipment manufacturers and research institutes. The company's goal is to expand its technological expertise and production capacity also through acquisitions and further investments in the modern production facility, opened 2022 in Rovaniemi.

The company has secured its technological expertise through patents and allocates a significant portion of its investments to the development of new technology, particularly the NorrDigi MCC and NorrDigi EMA products. These products are environmentally friendly and responsible motion control solutions that the company's customers will increasingly require in the future.

## POSITION HIGHER UP IN THE CUSTOMER'S VALUE CHAIN

A significant part of Norrhydro's turnover comes from customer relationships lasting up to decades. A key aspect of Norrhydro's strategy is maintaining strong customer relationships and driving the company's growth alongside its customers. Expanding technological expertise and production capacity are both means to climb higher in the customer value chain, thereby strengthening the company's position as a supplier.

Norrhydro aims to be more than just a component supplier; its goal is to serve as a long-term strategic partner, developing solutions in collaboration with its customers. The company provides comprehensive service throughout the product lifecycle — from design and manufacturing to maintenance and servicing.

In addition, the sale of the solutions to equipment manufacturers takes place without intermediaries. Norrhydro's new energy-efficient solutions, NorrDigi MCC and NorrDigi EMA, create a competitive advantage for customers in industries with significant potential for emission reduction. The company's goal is to commercialise digital products globally during the current strategy period (2020-2028).

#### KEY FACTORS OF THE STRATEGY

Norrhydro's strategy was originally designed to provide a solid foundation for the company's long-term development. The cornerstones of Norrhydro's strategy have remained largely unchanged for years, with only minor adjustments needed for refinement and updates. A key focus of Norrhydro's strategy is maintaining strong customer relationships and growing alongside its customers. Additionally, expansion into new geographical markets is an essential part of the company's long-term strategy.

Revenue growth is pursued both organically and through potential acquisitions. In particular, the global launch of the NorrDigi product portfolio will require significant resources, which the company is also seeking externally.

The implementation of the company's growth strategy also requires continuous production development. Efforts to improve production quality and efficiency have focused on cleanliness, consistency, and expertise.

Investments in hydraulic processes have been made throughout the production chain, from component storage to assembly. The final assembly of cylinders takes place in a dedicated, isolated facility, where all components go through a washing process before entry. Additionally, the company has invested in a friction welding machine, whose key advantage is consistency in large production batches.

Norrhydro collaborates closely with globally operating mobile machinery manufacturers, while partnerships with universities and other public institutions also play a crucial role. The company secures its technological expertise through patents and dedicates a significant portion of its investments to the development of new technologies, particularly the NorrDigi MCC and NorrDigi EMA products.



## Research and development

The development of digital products with the company's key customers has progressed significantly during the financial year.

Norrhydro is developing the NorrDigi® multi-chamber cylinder (MCC) system for large mobile machines and the electromechanical electric cylinder (EMA) for medium-sized machines and industrial applications. The development of both product lines has progressed significantly during 2024 in close cooperation with the company's key customers. The development work focused on final tests aimed at ensuring the durability of components and the functionality of the overall system. Preparatory work has also been carried out for the transition into serial production.

The development of digital products focuses on the energy efficiency of linear motion, good system controllability and seamless integration into customers' systems. The launch of NorrDigi products on an industrial scale is planned to take place during 2025.

Electrification is progressing across multiple sectors. In process industries, traditional hydraulic and pneumatic systems are being replaced with electric actuators, primarily due to their reliability and oil-free operation. Deliveries have also been made for transport equipment and lifting devices in work machinery. The key advantages of electric actuators include superior efficiency and minimal maintenance requirements.

NorrDigi solutions are designed to meet the aforementioned needs. In line with Norrhydro's strategy, the company's expectation is NorrDigi business will

account for a significant part of the company's net sales in the coming years

### THE PRODUCT DEVELOPMENT IS PROGRESSING

The development of digital products has continued during the financial year together with the customers. The further development of the NorrDigi MCC system and NorrDigi EMA products both play an extremely important role in the company's growth strategy.

During the financial year, Business Finland granted Norrhydro a product development loan for the further development and commercialization of the Norr-Digi project. This initiative will significantly support Norrhydro's growth and international expansion. The estimated cost of the project was EUR 2,390 thousand, with Business Finland providing 50% funding (1,195 thousand). Due to the project's market-oriented nature, which emphasizes development work, the funding was granted as a 50% product development loan. The project is set to continue until the end of 2025.

During the 2024 financial year, EUR 873 thousand of the loan was drawn, which has been recorded as long-term liabilities. Research and development expenses during the financial year amounted to approximately EUR 1,276 (1,580) thousand, or 5.3 (5.2) percent of net sales. EUR 699 thousand of the expenses were capitalized in the balance sheet for development expenses and the rest was recognised as an expense for the financial year.





# Near-term risks and business uncertainties

Global market volatility, recession and uncertainty in the geopolitical environment will cause a risk to the company's customer relationships and business operations during the coming financial year.

Global economic forecasts have stayed largely the same, but regional differences have emerged. While growth in Europe has further weakened, growth in the United States has been stronger than before.

The European Central Bank lowered its key interest rate three times in 2024, but there are still no signs of a turnaround for the better. Interest rates are declining, and inflation is stabilizing; however, end customers' investment capacity and willingness to invest remain very low.

The industrial downturn has persisted for a long time with a gradual decline. Similarly, the forthcoming recovery is expected to be slow, with no sharp upturns anticipated in 2025.

In addition to the preceding uncertainties, the expected rise in labor costs poses a risk to profitability development in the coming financial year, depending on how the increased costs can be accounted for in pricing.

Political instability and conflicts also show no signs of decrease in the near future. In particular, Trump's reelection as President of the United States and its

global impact creates significant uncertainty for the development of 2025.

Price competition, supplier capacity and supplier delivery reliability have a direct impact on the Group's business, profitability and scope of operations. Although the raw material markets have stabilized, the price development of raw materials and components remains difficult to predict.

Norrhydro has closely monitored technological and market developments. The company's strategy has remained strong and consistent, with only minor adjustments needed over the years, despite the continuously changing world. The prolonged market uncertainty has posed challenges to the company's operations, but the consistency and adaptability of the strategy have supported stability.

In terms of financing, the company has taken necessary measures to ensure the continuity of the company's business. The Group sells the majority of its trade receivables, and the risk associated with them to financial institutions. The company has not identified any indication of possible impairment of capitalised development costs.



The main objective of the company's financial risk management is to ensure a stable financial position, secure liquidity in all market conditions, and minimize potential financial risks in the long term. However, the availability and terms of financing may limit the company's operations and financial flexibility.

To ensure liquidity, the company has EUR 1,750 thousand credit limit, of which EUR 1,072 were used in the end of the period. A new agreement regarding the credit limit was made during the financial year, stating that the limit of 1,750 thousand euros will remain in effect until September 30, 2025. From October 1, 2025, the credit limit will continue at 1,250 thousand euros and will be valid until January 31, 2026

The impact of adverse changes in interest rates is minimised by using fixed interest rates in addition to credit lines linked to various reference rates. The Group's exposure to foreign exchange risks is low, as the main currency for sales and purchases is the euro.

Cybersecurity risks today are both complex and dynamic, with the potential to have far-reaching impacts on the company's operations. Norrhydro has invested in cybersecurity and its development at various levels. A comprehensive approach ensures that the company can effectively respond to both current and future threats.




## Personnel

At the end of the financial period, the Group had 151 employees and at the beginning of the financial period, 168 employees. On average, the Group employed 160 people during the financial period. In addition, the Group had an average of 1 leased employee during the financial period.

Of the personnel, 108 (103 men and 5 women) are employed in production and 43 (30 men and 13 women) are employed as salaried employees. The average age of the employees is approximately 41 years. Gross wages and salaries paid to personnel totalled EUR 5,975 (7,407) thousand.

Number of personnel	Total	Salaried Employees	Production
Men	133	30	103
Women	18	13	5
Total	151	43	108
Employment relations			
Indefinite duration	149	41	108
Fixed-term	2	2	0
Working time			
Full-time	147	42	105
Part-time	4	1	3





# Annual General Meeting and current board authorisations

The Annual General Meeting held on 26th of March 2024 unanimously authorized the Board of Directors to decide on the issuance of shares, option rights and other special rights entitling to shares referred to in Chapter 10, Section 1 of the Finnish Companies Act in one or more tranches so that a maximum of 2,000,000 new shares or existing shares held by the company may be issued on the basis of the authorization.

Based on the situation on the date of the notice, the maximum number of shares covered by the authorization corresponds to approximately 18,04 per cent of all the shares in the company.

Based on the authorization, the Board of Directors may also decide on a directed share issue, i.e. in deviation from the shareholders' pre-emptive subscription right. The Board of Directors may decide on the issuance of shares free of charge or against payment and on all other terms and conditions of the share issue.

The Board of Directors may use the authorization to carry out mergers and acquisitions or other arrangements related to the company's business operations, to implement a personnel incentive scheme or for other purposes decided by the Board of Directors.

The authorization is valid until the next Annual General Meeting, however not longer than until 30 June 2025.

The Annual General Meeting resolved 5 members to be elected to the Board of Directors. The Annual General Meeting re-elected the current members of the Board of Directors: Yrjö Trög, Tapio Lehti and Pekka Helle. Juhani Kangas and Antto Trög were elected as new members of the Board of Directors. In the constitutive meeting held after the Annual General Meeting, the Board of Directors elected Juhani Kangas from among its members as Chairman of the Board of Directors. Pekka Helle was elected Vice Chairman

The Annual General Meeting resolved to elect authorized public accountants KPMG Oy as the new auditor, which has notified Juha Väärälä, APA, as its auditor with principal responsibility. The Annual General Meeting resolved that the remuneration of the auditor shall be paid according to a reasonable invoice approved by the company. The auditor's term of office lasts until the end of the next Annual General Meeting.





## Board of Directors, management and auditors

The Board of Directors of the company is elected by the Annual General Meeting for a term ending at the close of the Annual General Meeting following the election. The Chair is elected from among the members of the Board of Directors. The Board of Directors consists of 3–8 ordinary members. At the end of the financial period, the number of members of the company's Board of Directors was five.

Norrhydro's Board of Directors consists of Juhani Kangas (Chair), Pekka Helle (Vice Chair), Yrjö Trög (CEO), Tapio Lehti and Antto Trög.

The board had 15 meetings during the year 2024.

On 31 December 2024, Norrhydro's Executive Management Team consisted of CEO Yrjö Trög, Vice President Sales and Marketing as well as Head of the Rovaniemi unit Anniina Piira-Wendeler, Digital Business Director Carl Mattson, CFO and HR Director Johanna Kaikkonen, Production Director Mikko Välitalo and Director of Quality, Sustainability and Product Management Heidi Sederholm.

In the financial period 2024, Norrhydro Group's auditor was KPMG Oy, with Juha Väärälä, Authorised Public Accountant, as the principal auditor.

Norrhydro's certified advisor is TranslinkCorporate Finance Oy, with Jari Laurila and Sami Miettinen as the main partners.





## Shares and shareholders

The company has one category of shares. All shares have one vote at the General Meeting of Shareholders and are equally entitled to dividends.

The number of shares outstanding on 31 December 2024 was 11 026 119 (10 844 638 on 31 December 2023). The company's share capital at the end of the financial year was EUR 4,252,200. At the end of the review period, Norrhydro Group Oyj does not own any of its own shares. The subsidiary Norrhydro Oy owns 60,000 (57,000) shares in the parent company Norrhydro Group Oyj.

A total of 1 723 729 shares (15.55 per cent of the total number of shares) were traded on Nasdag First

North Growth Market Finland between 1 January–31 December 2024. The value of the stock exchange was EUR 2.9 million.

The closing share price on the last trading day of the period was EUR 1.62 per share. The lowest trading price for the period was EUR 1.31 per share, the highest was EUR 2.25 per share, and the average price for the period was EUR 1.71 per share. Norrhydro's market value at the end of the reporting period was EUR 18 million. At the end of the reporting period, the company had 5,385 shareholders.

Norrhydro Group Oyj's share is listed on Nasdaq First North Growth Market Finland as of 1.12.2021

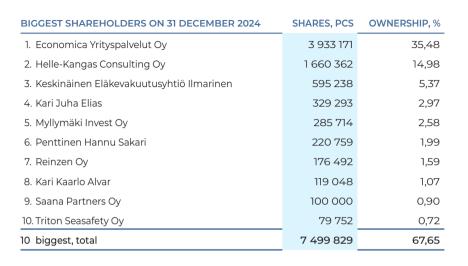
Market value 31 Dec. 2024

1,71 € / share

The average price 1 Jan. - 31 Dec. 2024

18,0 M€









# Information for shareholders and capital repayment proposal

### SHARES AND SHARE REGISTER

The Norrhydro Plc share is traded on the First North Growth Market Finland marketplace maintained by Nasdaq Helsinki Oy under the stock symbol NORRH. The company has one series of shares. Each share has equal voting rights and the company's shares give equal rights to dividends.

#### THE SHARE CAPITAL OF THE COMPANY

At the end of the financial period, the share capital of the company was EUR 4,252,200 and it was divided into 11,086,119 shares. The shares are included in the book-entry system maintained by Euroclear Finland, in which a list of the company's shares and their owners is maintained. Shareholders are obligated to indicate their current address and other matters related to their shareholding in the register in which they have a book-entry account or share savings account.

## DIVIDEND POLICY AND CAPITAL REPAYMENT PROPOSAL

Norrhydro's objective is to distribute a dividend of 20–30 per cent of the result for the financial period. The company evaluates the prerequisites for profit distribution on an annual basis in such a way that the distribution does not jeopardise the company's investments in growth or other Norrhydro's financial targets in accordance with its strategy.

The parent company's distributable funds on 31 December 2024 totalled EUR 10,443,565,25

Board of Directors' proposal for measures concerning the company's profit/loss: The parent company's loss of EUR -367,642.56 will be transferred to the account "Profit/loss from previous financial years" and no dividend will be paid.

There have been no essential changes in the company's financial position and liquidity since the end of the financial year.

### **FINANCIAL REPORTING 2025**

Norrhydro will publish a half-year report for the period 1 January to 30 June 2025 on 15 July 2025. From the moment of their publication, financial reports will be available on the company's website at https://www.norrhydro.com/en/investors-reports-and-presentations. You can use the form on our website to register as a newsletter subscriber.

The company observes a 30-day silent period before the date of publication of the financial reports.

#### ANNUAL GENERAL MEETING

Norrhydro Group Plc's Annual General Meeting for 2025 will be held on 14 April 2025 in Rovaniemi. The company's Board of Directors convenes the Annual General Meeting separately. More information is available on the company's website at https://www.norrhydro.com/en/investors-agm.





# Estimate of probable future development and guidance for 2025

Estimating the development of the Group's net sales in the current, still uncertain global economic situation is challenging. The market and demand situation for Norrhydro's customers and consequently for the company, remains highly uncertain, making predictability challenging. The general economic uncertainty continues to cause caution in end customers' investment decisions, which affects the development of the company's order backlog.

The Group aims to continue its growth-oriented strategy and to expand its business by increasing its market share in the hydraulic cylinder market and by launching new digital, energy-efficient and intelligent products and services into the market.

The Group's target for 2028 is net sales of over EUR 70 million, digital products and services accounting for more than 30 per cent of net sales, and EBITDA for at least 16 per cent of net sales.

Investments in product development and commercialization of digital solutions will continue during the current financial year. For digital products, the focus will shift from product development to marketing and sales.

The company expects net sales in 2025 to be higher than in 2024 (EUR 24,228 thousand) and reported EBITDA to be better than in 2024 (EUR 1,258 thousand).





## Events after the financial year

At the time of the financial statements, some of the covenants related to the Group's financing agreements have been broken. After the end of the financial year, waivers have been received, according to which financial loans will not be collected early and financing terms will not be changed.

## **ROVANIEMI 10 MARCH 2025**


Norrhydro Group Ltd Board of Directors

#### ADDITIONAL INFORMATION:

Yrjö Trög, CEO Norrhydro Group Ltd Tel. +358 40 029 1229 E-mail: yrjo.trog@norrhydro.com

### DISTRIBUTION:

Nasdaq Helsinki Oy Main media https://www.norrhydro.com/en/investors






CONSOLIDATED INCOME STATEMENT	1 Jan 31 Dec. 2024	1 Jan 31 Dec. 2023
TURNOVER	24,227,817.80	30,365,283.93
Stocks of finished goods and work in progress increase (+) or decrease (-)	-544,526.32	-710,817.62
Other operating income	26,791.45	653,020.68
Materials and services		
Raw materials and consumables		
Purchases during the period	-11,809,805.24	-15,550,502.26
Increase/decrease in stocks	-428,894.64	-183,935.40
External services	-369,406.66	-708,913.60
	-12,608,106.54	-16,443,351.26
Personnel expenses		
Salaries and fees	-5,334,298.48	-7,193,247.83
Indirect employee expenses		
Pension expenses	-1,028,317.68	-1,381,069.18
Other indirect employee expenses	-79,140.88	-179,498.44
	-6,441,757.04	-8,753,815.45
Depreciation and impairment		
Depreciation according to plan	-1,343,097.67	-1,312,309.61
Other operating expenses	-3401903.72	-4,055,660.47
OPERATING PROFIT	-84,782.04	-257,649.80
Financial income and expenses		
Other interest and financial income, from others	747.01	9,674.10
Interest expenses and other financial expenses, to	-1,237,240.97	-1,194,668.32
	-1,236493.96	-1,184,994.22
Profit (loss) before accounting transfers and taxes	-1,321,276.00	-1,442,644.02
PROFIT (LOSS) FOR THE PERIOD	-1,321,276.00	-1,442,644.02
CONSOLIDATED RESULT	-1,321,276.00	-1,442,644.02



# Consolidated financial statements for 2024



CONSOLIDATED BALANCE SHEET	31 Dec. 2024	31 Dec. 2023
ASSETS		
FIXED ASSETS		
Intangible rights	327,385.94	387,909.79
Consolidated goodwill	663,364.31	345,430.43
Development expenses	6,235,132.80	5,660,466.18
Other long-term expenditure	1,733,483.45	1,977,070.85
Total intangible assets	8,959,366.50	8,370,877.25
Material goods		
Machinery and equipment	5,849,885.93	6,469,020.34
Other material goods	10,926.22	10,926.22
Material goods in total	5,860,812.15	6,479,946.56
Investments		
Other shares and holdings	807.30	807.30
Total investments	807.30	807.30
FIXED ASSETS, TOTAL	14,820,985.95	14,851,631.11
CURRENT ASSETS		
Current assets		
Raw materials and consumables	4,167,220.43	4,596,115.07
Work in progress	2,416,535.39	2,260,963.99
Finished goods and services	394,807.46	1,094,905.18
	426,259.21	0,00
Deferred income	1,222.16	10,265.66
Total current assets	7,406,044.65	7,962,249.90
Receivables		
Current		
Trade receivables	668,671.98	445,250.60
Loan receivables	44,974.68	63,829.68
Accrued income and prepaid expenses	445,731.95	643,255.49
Other receivables	312,33	3,651.74
Total short-term receivables	1,159,690.94	1,155,987.5
Cash and cash equivalents	568,588.86	1,395,262.07
TOTAL CURRENT ASSETS	9,134,324.45	10,513,499.48
ASSETS, TOTAL	23,955,310.40	25,365,130.59



	31 Dec. 2024	31 Dec. 2023
LIABILITIES		
EQUITY		
Share capital	4,252,200.00	4,252,200.00
Other reserves		
Invested unrestricted equity reserve	10,379,382.76	9,993,702.76
Profit/loss from previous financial periods	-5,373,666.29	-3,931,022.27
Profit/loss for the financial period	-1,321,276.00	-1,442,644.02
Total equity	7,936,640.47	8,872,236.47
CURRENT LIABILITIES		
Long-term liabilities		
Convertible loans	1,500,000.00	1,400,000.00
Loans from financial institutions	6,113,778.15	5,850,590.51
Long-term liabilities, total	7,613,778.15	7,250,590.51
Short-term liabilities		
Loans from financial institutions	2,548,636.39	3,782,364.33
Advances received	35,760.00	
Accounts payable	4,087,964.15	3,443,308.58
Other payables	704,414.68	764,704.04
Accruals and deferred income	1,028,116.56	1,251,926.66
Short-term liabilities, total	8,404,891.78	9,242,303.61
CURRENT LIABILITIES, TOTAL	16,018,669.33	16,492,894.12
LIABILITIES, TOTAL	23,955,310.40	25,365,130.59



CONSOLIDATED CASH FLOW STATEMENT	1 Jan 31 Dec. 2024	1 Jan 31 Dec. 2023
Cash flow from operating activities		
Profit/loss before accounting transfers and taxes	-1,321,276.00	-1,442,644.02
Adjustments:		
Depreciation according to plan	1,343,097.67	1,312,309.61
Financial income and expenses	1,236,493.96	1,184,994.22
Cash flow before working capital changes	1,258,315.63	1,054,659.81
Working capital changes:		
Increase (+)/decrease (-) in short-term non-interestbearing accounts receivable	-3,703.43	807,155.17
Increase (+)/decrease (-) in current assets	556,205.25	884,759.23
Increase (+)/decrease (-) in short-term non-interestbearing liabilities	262,390.00	-1,359,648.57
Cash flow from operating activities before financial items and taxes	2,073,207.45	1,386,925.64
Financial items and taxes:		
Interest paid and payments on other financial expenses for operating activities	-1,195,631.98	-1,189,171.65
Direct taxes paid		108,618.07
CASH FLOW FROM OPERATING ACTIVITIES (A)	877,575.47	306,372.06
CASH FLOW FROM INVESTING ACTIVITIES:		
Investments in intangible and tangible assets	-1,312,452.51	-1,580,048.27
Investments in other financial securities	0.00	1,000,000.00
Investment grants received	385,680.00	338,522.70
CASH FLOW FROM INVESTING ACTIVITIES (B)	-926,772.51	-241,525.57
Cash flow from financing activities:		
Dividends paid and other distributions	0.00	-331,489.14
Loan disbursements	1,173,134.00	1,995,435.63
Loan repayments	-1,950,610.17	-1,587,427.74
CASH FLOW FROM FINANCING (C)	-777,476.17	76,518.75
Change in cash flows (A+B+C) increase (+)/decrease (-)	-826,673.21	141,365.24
Cash and cash equivalents at the beginning of the period	1,395,262.07	1,253,896.83
CASH AND CASH EQUIVALENTS AT THE END OF THE PERIOD	568,588.86	1,395,262.07





## Notes to the consolidated financial statements

Norrhydro Group Plc and its group companies are Finnish pioneers in motion control and Scandinavia's leading provider and system supplier of energy-efficient hydraulic cylinders. The company specialises in designing and manufacturing high quality, customer-oriented and energy-efficient hydraulic cylinders.

Norrhydro Group Oyj was established on 30 August 2007. The company acquired the entire share capital of Norrhydro Oy (600 shares) in 2007. The Norrhydro Group comprises the parent company Norrhydro Group Plc, Motiomax Oy, Norrhydro Oy and its wholly-owned subsidiary NH Norrdigi Oy as well as the Chinese affiliated company Norrhydro Hydraulic System Changzou Co., Ltd (49% ownership). Norrhydro Hydraulic System (Changzou) Co., Ltd no longer has business operations and is not consolidated in the consolidated financial statements. The value of the company's shares has been written down in the Group's balance sheet in 2018. Norrhydro Oy has not prepared consolidated financial statements.

## PRINCIPLES OF PREPARATION OF FINANCIAL STATEMENTS, CHAPTER 4, SECTION 2 OF THE ACCOUNTING ORDINANCE

The financial statements have been prepared according to the Finnish Accounting Standards (FAS). The consolidated financial statements have been prepared using the acquisition cost method. When calculating turnover, indirect taxes, discounts granted and exchange differences related to sales are deducted from sales revenue. Sales revenue is recognised when all the material risks and rewards of

ownership have been transferred to the buyer.

Revenues related to continuing improvement are recognised either over time or according to the degree of completion, based on the work stages specified in the agreements. Advances received are recorded under the item Deferred income

Grants received by the company are recognised in other operating income for the same period for which the company recognises the expenses that the grants cover. In the balance sheet, amounts receivable relating to grants are recorded under Accrued income and prepaid expenses. Grants received in advance are entered in the balance sheet under the item Deferred income. Grants related to assets in the balance sheet have been recognised to reduce the balance sheet value of the asset. In the cash flow statement, grants paid that relateto assets in the balance sheet are presented in the cash flow of investing activities and other grants are included in the cash flow from operating activities.

Fixed assets have been valued at acquisition cost. The acquisition cost of the current fixed assets owned by the company are depreciated according to plan.

Intangible and tangible assets are recognised in the balance sheet at acquisition cost less depreciation in accordance with the plan. Planned depreciation has been calculated on the basis of the economic life of the intangible and tangible assets as straight-line depreciation or declining-balance depreciation.

The confirmed and audited information of Norrhydro Group Plc for the financial period 2023 is presented as the comparative information for the Group and the parent company.

In addition to the normal corporation tax for the financial period 2023, the income tax paid during the financial period 2022 concerning the financial period 2021 of the Group's parent company Norrhydro Group Plc was EUR 99,000. In accordance with the decision of the Tax Administration, the expense presented by the company for the financial period 2021, amounting to EUR 1,319,480.41, were not considered deductible.

The expense consists of the guarantee liability, including interest, paid by the company to the Finnish Fund for Industrial Cooperation Ltd in 2021. The company filed an appeal against the decision with the Board of Adjustment and after the Board of Adjustment rejected the appeal, the company has appealed the decision to the Administrative Court. The Administrative Court has dismissed the appeal by its decision on March 4, 2024.

During the financial year 2024, the company implemented a practice in which goods in transit are recorded in a separate inventory account as part of the total inventory value. This change aims to improve inventory tracking and provide a more accurate representation of the company's assets and the state of the supply chain.

In the financial statements for the comparative year

2023, goods in transit were not separately recorded, which may affect the comparability of inventory value between different financial years. This change in accounting practice does not impact the company's earnings but enhances the reporting of inventory and supply chain management.

On January 8, 2024, the company's board of directors decided on a directed share issue and completed the second phase of the corporate transaction concerning Motiomax Oy's shares, as announced on December 2, 2021, by acquiring the remaining 48.96% of Motiomax's shares. The decision on the share issue is based on the authorization granted to the board by the company's annual general meeting on April 3, 2023, as well as the board's decision on January 8, 2024, to acquire the remaining Motiomax shares at the request of Motiomax's shareholders. The purchase price was paid by issuing new shares of the company to Motiomax's shareholders.

As at the balance sheet date, Motiomax Oy has a capital loan of EUR 200,000 from its parent company in accordance with chapter 12 of the Finnish Companies Act. Motiomax Oy's minority shareholding has not been separated from the consolidated result or equity, as without the parent company's capital loan, Motiomax Oy's equity would be negative.

The distributable funds of the parent company are presented in the note to these financial statements "Calculation of distributable funds in equity of the parent company".



## BASIS FOR DEPRECIATION ACCORDING TO THE PLAN

Category of commodities	Estimated holding period in years	Depreciation rate	Depreciation method
Intangible rights/patents	10		straight-line depreciation
Consolidated goodwill	10		straight-line depreciation
Development expenses	10		back-loaded depreciation
Other long-term expenditure	10		straight-line depreciation
Alterations to production facilities	10		straight-line depreciation
Machinery and equipment		25 %	declining-balance depreciation
Production equipment	12		straight-line depreciation

Regarding product development expenses, the depreciation plan is backloaded and tied to the revenue target of the digital business. Since the set revenue target was not achieved, the board decided not to increase the depreciation percentage. As a result, the depreciation plan was not followed, and depreciations were made at the 2023 level.

#### **CURRENT ASSETS**

Current assets are valued in accordance with the weighted average price method or at a lower replacement price or a probable sale price. The acquisition cost of current assets includes the variable and fixed costs incurred in the manufacture and acquisition of the product.

## Transactions denominated in foreign currencies

Transactions denominated in foreign currencies are converted into EUR at the exchange rate of the day on which the transaction takes place and assets and liabilities denominated in foreign currencies are converted into EUR at the exchange rate of the reporting date. Exchange differences are recorded in financial income and expenses.



#### NOTES TO THE CONSOLIDATED INCOME STATEMENT

Geographical breakdown of turnover	1 Jan 31 Dec. 2024	1 Jan 31 Dec. 2023
Domestic sales	16,944,067.54	20,674,486.41
Intra-community sales	6,773,821.62	9,212,855.94
Sales outside the community	509,928.64	477,941.58
Total	24,227,817.80	30,365,283.93
Other operating income	1 Jan 31 Dec. 2024	1 Jan 31 Dec. 2023
Grants received	12,568.62	631,102.53
Other operating income	14,222.83	21,918.15
Total	26,791.45	653,020.68
Remuneration to the members of the Board of Directors and the CEO	1 Jan 31 Dec. 2024	1 Jan 31 Dec. 2023
Remuneration to the Board of Directors	108,352.40	84,600.00
Remuneration to the CEOs	221,628.14	404,925.31
Auditor fees	1 Jan 31 Dec. 2024	1 Jan 31 Dec. 2023
Auditing services	78,984.08	40,475.30
Total	78,984.08	40,475.30
Financial income and expenses	1 Jan 31 Dec. 2024	1 Jan 31 Dec. 2023
Interest and other financial income	-747.01	9,674.10
Interest expenses and other financial expenses	1,237,240.97	1,194,668.32
Total	1,236,493.96	1,184,994.22

### NOTES TO THE CONSOLIDATED BALANCE SHEET ASSETS

NOTES TO THE CONSOLIDATED BALANCE SHEET ASSETS		
Intangible rights	1 Jan 31 Dec. 2024	1 Jan 31 Dec. 2023
Carrying amount at the beginning of the	387,909.80	433,648.02
Increases	35,074.03	69,707.88
Decreases	0.00	24,282.20
Depreciation	95,597.95	91,163.90
Carrying amounts at the end of the period	327,385.88	387,909.80
Consolidated goodwill	1 Jan 31 Dec. 2024	1 Jan 31 Dec. 2023
Carrying amount at the beginning of the	345,430.43	388,609.19
Increases	397,555.20	0.00
Depreciation	79,621.32	43,178.76
Carrying amounts at the end of the period	663,364.31	345,430.43
Other long-term expenditure	1 Jan 31 Dec. 2024	1 Jan 31 Dec. 2023
Carrying amount at the beginning of the	1,977,070.85	2,164,329.96
Increases	0.00	55,881.98
Depreciation	243,587.36	243,141.09
Carrying amounts at the end of the period	1,733,483.49	1,977,070.85
Development expenses	1 Jan 31 Dec. 2024	1 Jan 31 Dec. 2023
Carrying amount at the beginning of the	5,660,466.18	4,856,476.60
Increases	699,502.65	911,624.84
Depreciation	124,836.03	107,635.26
Carrying amounts at the end of the period	6,235,132.80	5,660,466.18
Machinery and equipment	1 Jan 31 Dec. 2024	1 Jan 31 Dec. 2023
Carrying amount at the beginning of the	6 469 020.34	6,853,687.16
Increases	180,320.63	583,116.93
Decreases: Investment grant	0.00	140,593.16
Depreciation	799,455.05	827,190.59
Carrying amounts at the end of the period	5,849,885.92	6,469,020.34
Other material goods – Art objects	1 Jan 31 Dec. 2024	1 Jan 31 Dec. 2023
Carrying amount at the beginning of the	10,926.22	10,926.22
Carrying amounts at the end of the period	10,926.22	10,926.22



## MATERIAL ITEMS RELATED TO THE GROUP'S SHORT-TERM RECEIVABLES, CHAPTER 2, SECTION 4 OF THE ACCOUNTING ORDINANCE

Loan receivables	31 Dec. 2024	31 Dec. 2023
Receivables from employees	44,974.68	63,829.68
Total	44,974.68	63,829.68
	31 Dec. 2024	31 Dec. 2023
Accrued income and prepaid expenses	31 Dec. 2024	31 Dec. 2023
Secured deposit receivables	230,289.13	230,289.13
Other deferred charges	141,412.66	154,204.84
Accrual of grants	0.00	185,428.38
Other accrued income and prepaid expenses	74,030.16	73,333.14
Total	445,731.95	643,255.49

## NOTES TO THE LIABILITIES ON THE CONSOLIDATED BALANCE SHEET

NOTES TO THE ENGLETIES ON THE CONSCERS (TES E	, LE THOL SHILL			
Itemisation of equity at 31 December 2024	Share capital	Invested unrestricted equity reserve	Retained earnings	Total equity
Shareholders' equity at beginning of period	4,252,200.00	9,993,702.76	-5,373,666.29	8,872,236.47
Return of equity				
Profit for the financial period			-1,321,276.00	
Other changes: acquisition of own shares		-6,000.00		
Other changes: Motiomax share issue		391,680.00		
Equity at the end of the period	4,252,200.00	10,379,382.76	-6,694,942.29	7,936,640.47
Itemisation of equity at 31 December 2023	Share capital	Invested unrestricted equity reserve	Retained earnings	Total equity
Shareholders' equity at beginning of period	4,252,200.00	10,361,671.90	-3,922,122.27	10,691,749.63
Adjusted profit of Motiomax Oy for the financial period 2022			-8,900.00	
Return of equity		-325,969.14		
Profit for the financial period			-1,442,644.03	
Other changes: acquisition of own shares		-42,000.00		
Equity at the end of the period	4,252,200.00	9,993,702.76	-5,373,666.29	8,872,236.47
Equity at the end of the period	4,232,200.00	9,993,702.76	-3,373,000.29	





## NOTES CONCERNING GUARANTEES AND CONTINGENT LIABILITIES, CHAPTER 2. SECTION 7 OF THE ACCOUNTING ORDINANCE

LIABILITIES AND GUARANTEES BY BALANCE SHEET ITEM AND TYPE OF GUARANTEE	31 Dec. 2024	31 Dec. 2023
Long-term liabilities maturing after more than 5 years	497,716.70	304,186.75
Liabilities included in the balance sheet	31 Dec. 2024	31 Dec. 2023
Long-term financial loans	6,113,778.15	5,850,590.51
Convertible bond	1,500,000.00	1,400,000.00
Short-term borrowings from financial institutions	2,548,636.39	3,782,364.33
Total	10,162,414.54	11,032,954.84

Some of the Group companies' financing agreements include the following covenant terms: interest-bearing liabilities per EBITDA < 3.0, equity ratio at least 30% and gearing below 100%. In some of the parent company's and the corporation's financial loans, some of the covenant terms have been breached at the end of the financial year. After the end of the financial year, the company has received waivers from its financiers, according to which financial loans will not be collected prematurely by financial institutions and financing terms will not be changed. Financial loans are presented as long-term and short-term debt according to the original payment plan.

A new agreement regarding the credit limit presented under the company's long-term liabilities was made during the financial year. According to the agreement, the credit limit remains at EUR 1,750 thousand until September 30, 2025. From October 1, 2025, the credit limit will continue at EUR 1,250 thousand and will remain in effect until January 31, 2026.

#### INFORMATION ABOUT THE TERMS OF THE CONVERTIBLE BOND

The maximum total amount of the convertible bond is EUR 1,500,000.00 and The company will take out the convertible bond and simultaneously issue 15 bonds free of charge for loan shares of EUR 100,000.00. The loan period begins when the convertible bond is paid to the company and ends on 31 December 2026, at which time the convertible bond matures in full for repayment.

The company shall also have the right to repay all or part of the convertible bond to the Noteholders at any time prior to the Maturity Date, but not earlier than 24 months after the subscription of the convertible bond. The company shall notify the noteholder of the repayment of the note 30 days prior to the intended repayment, in which case the noteholder has the opportunity, within that 30 day period, to notify the Board of Directors of the company that he/she will exercise his/her right to subscribe for shares.

The repayment of the convertible bond shall be effected against the assignment of the notes and, in the case of partial repayment, against an entry for repayment in the note. The convertible bond shall bear an annual interest rate of 10 per cent for the loan period. The annual interest is due and payable annually every 6 months from the date of withdrawal. The last interest period ends on the date on which

the convertible notes are repaid in full. The note and related special rights may only be transferred with the consent of the company. Special rights attaching to the convertible bond may not be transferred without simultaneously transferring the claim under the convertible bond to the same assignee.

The convertible bond entitles the Noteholder to payment from the company's assets after the company's preferential obligations and on an equal footing with other non-preferential obligations. The noteholder has the right to repay the entire principal amount and interest immediately after notifying the company in writing if: the company has failed to pay the interest due in accordance with the terms of the notes and the company has not paid the payment within 30 days of the noteholder's written notice; and if the company has been placed in restructuring proceedings or declared bankrupt. Full terms of the convertible bond are available on company's website: https://www.norrhydro.com/en/releases-announcements

#### OPTIOT- JA MUUT ERITYISET OIKEUDET

The issuance of special rights was decided on December 28, 2023. The maximum number of shares to be issued under these rights is 720,000.





MATERIAL ITEMS INCLUDED IN ACCRUALS AND DEFERRED	31 Dec. 2024	31 Dec. 2023
Accrued indirect employee expenses	987 254,58	1,184,168.11
Accrued interest expense	40 861,98	67,758.55
Total	1 028 116,56	1,251,926.66

### PLEDGES AND CONTINGENT LIABILITIES PROVIDED

Guarantees	31 Dec. 2024	31 Dec. 2023
Guarantees on behalf of subsidiary Norrhydro Oy	3,510659.28	1,356,191.97
Total	3,510,659.28	1,356,191.97
Business guarantees	31 Dec. 2024	31 Dec. 2023
Norrdigi Oy's shares	100 pcs	100 pcs
	2,500.00	2,500.00
Business mortgages	6,825,033.61	6,825,033.60
Business mortgages, free held by the financier	400,000.00	400,000.00
Total	7,225,033.61	7,225,033.61
Pledges given	31 Dec. 2024	31 Dec. 2023
Deposited security as collateral	24,000.00	24,000.00
Deposit for sold trade receivables	190,000.00	190,000.00
Rental deposit	16,289.13	16,289.13
Total	230,289.13	230,289.13

Norrhydro Llc, a subsidiary of Norrhydro Group Plc, mainly sells its trade receivables. Credit loss on sold trade receivables is limited to EUR 1 million.

OFF-BALANCE SHEET LIABILITIES, VAT. 0 %	31 Dec. 2024	31 Dec. 2023
Leasing liabilities payable in the next financial period	226,886.80	234,759.96
Leasing liabilities payable later	322,764.87	499,002.40
Leasing liabilities, total (VAT. 0 %)	549,651.67	733,762.36
Residual value liabilities from leasing contracts	49,143.74	72,549.03
Rents payable in the next financial period	1,173,620.85	683,530.77
Rents payable later	11,652,882.72	12,386,019.26
Rental liabilities, total (VAT. 0 %)	12,826,503.57	13,069,550.03

In 2021, Norrhydro Oy, a subsidiary of Norrhydro Group Plc, has entered into a 15-year lease agreement for the production facility and its land built in Rovaniemi. The rental liability began in August 2022. Lease agreement is covered by bank guarantee where Norrhydro Plc has given counter guarantee, amounting to EUR 491,573.15. The total liability under the lease agreement is EUR 12,810,288.84.





### RELATED PARTY TRANSACTIONS, OPTION PROGRAMMES AND SHARE-BASED INCENTIVE SCHEMES

Norrhydro Group Oyj has identified the following related party relationships in accordance with IAS 24.

#### **DEFINITION OF RELATED PARTIES:**

The company's related parties include the following entities and individuals:

Subsidiaries: Norrhydro Oy ja Motiomax Oy and NH Norrdigi Oy ((a wholly owned subsidiary of Norrhydro Oy)

Board members: Juhani Kangas, Pekka Helle, Yrjö Trög, Tapio Lehti and Antto Trög

Executive management team members: Yrjö Trög, Anniina Piira-Wendeler, Johanna Kaikkonen, Carl Mattson, Mikko Välitalo, Heidi Sederholm and Verna Sipola

Close family members: spouses and dependent children of the board members and executive management team

On 31 December 2024, the company's related parties owned 5,865,140 shares, which is 52.9 per cent of the company's shares and votes (57.6 per cent on 31 December 2023). In addition, the company's related parties had 50,000 option rights granted by the company.

A medium-term commitment scheme has been created for the Group's key employees and external Board members, within which key employees have acquired shares in the parent company Norrhydro Group Plc. The maximum number of shares to be issued with the rights is 61,000 shares. The stock option program is targeted for key employees who are responsible for the development of the company's business. The implementation of the option plan is conditional on business growth and profitability as well as the successful launch of the digital business on the market

For the acquisition of the shares, Norrhydro Oy has granted key personnel a 5-year loan. The interest on the loan is 1% per annum and the loan is annually repaid at 10% of the outstanding principal. Of any dividends paid by the company, 50 per cent is used to repay the loan. The remaining loan is due five years after its disbursement. The loan is secured by the acquired shares. The loan terms were modified during the financial year by extending the repayment period by two years. All other loan terms remain unchanged.

In addition, key personnel have received option rights. The subscription price for the option right subscription is EUR 0.10 per share. However, the subscription of shares with option rights requires that the company's strategic objectives have been met. If these objectives are not met in the manner required by the Board of Directors of the company, the option rights do not entitle to share subscription. The related parties that have subscribed for the shares and option rights have committed to comply with the Minority Shareholder Agreement, according to which the key employee is not entitled to transfer, sell or otherwise dispose of the option rights or shares without the written approval of the company. The Minority Shareholder Agreement includes the usual so-called Good Leaver and Bad Leaver conditions related to the termination of the employment or service contract as well as non-compete and non-solicitation clauses. The Minority Shareholder Agreement is in force despite the listing.

The Board of Directors of Norrhydro Group Plc has decided in 2022 to implement a share-based incentive plan for key employees in order to encourage and commit them. The purpose of the scheme is to combine the objectives of the company's shareholders and key employees in order to increase the company's value in the long term and to commit the key employees to

the company and to offer them a competitive reward system based on the earnings and accumulation of shares. Earning is determined primarily on the basis of the company's turnover and profitability development and, secondarily, on the proportion of digital solutions in relation to the Group's turnover. The fee is paid in shares and in cash. The earnings concerns financial periods 2024–2026.

During the financial year, CEO Yrjö Trög sold 100,000 shares of the Company, owned by his controlled company Economica Yrityspalvelut Oy, to Triton Seasafety Oy, a company controlled by CTO Carl Mattson, for €150,000. The transaction was carried out on market terms, based on the stock exchange price, and did not include any special conditions. Both parties are considered related parties to the Company. The transaction had no impact on the Company's governance or voting rights.



AVERAGE NUMBER OF EMPLOYEES DURING THE FINANCIAL PERIOD	2024	2023
Salaried employees on average	43	49
Employees on average	117	123
Total	160	172

In addition to its own personnel, the average number of leased employees during the financial period was 1.



## PARENT COMPANY INCOME STATEMENT

	1 Jan31 Dec. 2024	1 Jan31 Dec. 2023
TURNOVER	420,000.00	420,000.00
Personnel expenses		
Salaries and fees	-108 352,40	-84,600.00
Indirect employee expenses		
Pension expenses	-52 410,76	-49,870.32
Other indirect employee expenses	-3 075,80	-3,258.43
	-163 838,96	-137,728.75
Other operating expenses	-277 078,72	-215,892.51
OPERATING PROFIT	-20 917,68	66,378.74
Financial income and expenses		
Other interest and financial income, from others	49.58	8,502.37
Interest and other financial expenses, to others	-346,774.46	-223,070.22
	-346,724.88	-214,567.85
PROFIT (LOSS) BEFORE ACCOUNTING TRANSFERS AND TAXES	-367,642.56	-148,189.11
PROFIT (LOSS) FOR THE PERIOD	-367,642.56	-148,189.11

# Parent company financial statements 2024





## PARENT COMPANY BALANCE SHEET

ASSETS	31 Dec. 2024	31 Dec. 2023
FIXED ASSETS		
Investments		
Holdings in Group undertakings	14,645,136.50	14,247,581.30
Total investments	14,645,136.50	14,247,581.30
FIXED ASSETS, TOTAL	14,645,136.50	14,247,581.30
CURRENT ASSETS		
Receivables		
Long-term Group loan receivables	200,000.00	200,000.00
Short-term receivables	0.00	28,400.00
Group receivables	2,607,940.68	1,890,340.68
Accrued income and prepaid expenses	39,373.04	41,479.65
Total short-term receivables	2,647,313.72	1,960,220.33
Cash and cash equivalents	217,067.16	1,377,182.65
TOTAL CURRENT ASSETS	3,064,380.88	3,537,402.98
ASSETS, TOTAL	17,709,517.38	17,784,984.28

LIABILITIES	31 Dec. 2043	31 Dec. 2023
EQUITY		
Share capital	4,252,200.00	4,252,200.00
Other reserves		
Invested unrestricted equity reserve	10 216 588.76	9,824,908.76
Profit/loss from previous financial periods	594 619.05	742,808.16
Profit/loss for the financial period	-367,642.56	-148,189.11
TOTAL EQUITY	14,695,765.25	14,671,727.81
CURRENT LIABILITIES		
Long-term		
Convertible bond	1,500,000.00	1,400,000.00
Loans from financial institutions	0.00	1,312,498.00
Long-term liabilities, total	1,500,000.00	2,712,498.00
Short-term		
Loans from financial institutions	1,473,202.11	343,752.00
Accounts payable	35,712.29	29,704.94
Other payables	4,837.73	10,701.78
Accruals and deferred income	0.00	16,599.75
Short-term liabilities, total	1,513,752.13	400,758.47
CURRENT LIABILITIES, TOTAL	3,013,752.13	3,113,256.47
LIABILITIES, TOTAL	17,709,517.38	17,784,984.28



## PARENT COMPANY NOTES

## NOTES TO THE INCOME STATEMENT OF THE PARENT COMPANY, CHAPTER 2, SECTION 3 OF THE ACCOUNTING ORDINANCE

Geographical breakdown of turnover	1 Jan 31 Dec. 2024	1 Jan 31 Dec. 2023
Domestic sales	420,000.00	420,000.00
Total turnover	420,000.00	420,000.00
Remuneration to themembers of the Board of Directors and the CEO	1 Jan 31 Dec. 2024	1 Jan 31 Dec. 2023
Remuneration to the Board of Directors	108,352.40	84,600.00
Auditor fees	1 Jan 31 Dec. 2024	1 Jan 31 Dec. 2023
Auditing services	31,700.00	18,316.00
Total	31,700.00	18,316.00
Financial income and expenses	1 Jan 31 Dec. 2024	1 Jan 31 Dec. 2023
Interest and other financial income	49.58	8,502.37
Interest expenses and other financial expensesvähennys (-)	-346,774.46	-223,070.22
Total	-346,724.88	-214,567.85

## NOTES TO THE ASSETS OF THE PARENT COMPANY'S BALANCE SHEET

## NOTES CONCERNING THE SUBSIDIARIES AND ASSOCIATED COMPANIES, CHAPTER 2, SECTION 3 OF THE ACCOUNTING ORDINANCE

			Equity		Profit/loss	
Company name and form	Registered office	Ownership share	2024	2023	2024	2023
Norrhydro Oy	Rovaniemi	100 %	7,819,108.84	8,644,303.91	-825,195.07	-1,170,382.03
NH NorrDigi Oy (Through Norrhydro Oy)	Rovaniemi	100 %	333,874.69	384,464.64	-50,589.95	-77,066.99
Motiomax Oy	Rovaniemi	100 %	89,451.34	87,678.44	1,772.90	-2,747.13
Norrhydro Hydraulic System Shangzhou CO. Ltd		49 %				

Book value of subsidiary shares	31 Dec. 2024	31 Dec. 2023
Norrhydro Oy	13,832,728.18	8,832,728.18
Changes during the financial year	0.00	5,000,000.00
Norrhydro Oy	13,832,728.18	13,832,728.18
Motiomax Oy	414,853.12	414,853.12
Changes during the financial year	397,555.20	0.00
Motiomax Oy	812,408.32	414,853.12
Total	14,645,136.50	14,247,581.30



## MATERIAL ITEMS RELATED TO SHORT-TERM RECEIVABLES, CHAPTER 2, SECTION 4 OF THE ACCOUNTING ORDINANCE

## NOTES TO THE LIABILITIES ON THE BALANCE SHEET OF THE PARENT COMPANY, CHAPTER 2, SECTION 5 OF THE ACCOUNTING ORDINANCE

Itemisation of eguity 2024	Share capital	Invested unrestricted equity reserve	Retained earnings	Total equity
Shareholders' equity at beginning of period	4,252,200.00	9,824,908.76	594,619.05	14,671,727.81
Motiomax shares		391,680.00		
Profit for the financial period			-367,642.56	
Equity at end of period	4,252,200.00	10,216,588.76	226,976.49	14,695,765.25
Itemisation of eguity 2023	Share capital	Invested unrestricted equity reserve	Retained earnings	Total equity
Shareholders' equity at beginning of period	4,252,200.00	10,151,957.90	742,808.16	15,146,966.06
Return of equity		-327,049.14		
Profit for the financial period			-148,189.11	
Equity at end of period	4,252,200.00	9,824,908.76	267,569.91	14,671,727.81

Calculation of distributable assets in equity of the parent company	31 Dec. 2024	31 Dec. 2023
Invested unrestricted equity reserve	10,216,588.76	9,824,908.76
Retained earnings	594,619.05	742,808.16
Profit for the financial period (profit+/loss-)	-367,642.56	-148,189.11
Distributable funds, total	10,443,565.25	10,419,527.81





## NOTES CONCERNING GUARANTEES AND CONTINGENT LIABILITIES, CHAPTER 2, SECTION 7 OF THE ACCOUNTING ORDINANCE

## LIABILITIES AND GUARANTEES BY BALANCE SHEET ITEM AND TYPE OF GUARANTEE

Liabilities included in the balance sheet	31 Dec. 2024	31 Dec. 2023
Long-term financial institution loans	0.00	1,312,498.00
Bond	1,500,000.00	1,400,000.00
Short-term borrowings from financial institutions	1,473,202.11	343,752.00
Total	2,973,202.11	3,056,250.00

The covenants relating to loans to financial institutions, related waivers and convertible bonds are described in the notes to the consolidated financial statements on page 37.

### PLEDGES AND CONTINGENT LIABILITIES PROVIDED

Guarantees	31 Dec. 2024	31 Dec. 2023
For and on behalf of subsidiary Norrhydro Oy	3,510,659.28	1,356,191.97
Total	3,510,659,.8	1,356,191.97
Norrhydro Group plc has provided a self-debt guarantee on behalf of its subsidiary Norrhydro Oy in connection with invoice receivables sold to OP Corporate Bank plc. The liability for guarantees is not limited in quantity or time.		
Cash deposits	31 Dec. 2024	31 Dec. 2023
For and on behalf of subsidiary Norrhydro Oy	24,000.00	24,000.00
Total	24,000.00	24,000.00
Business mortgages	31 Dec. 2024	31 Dec. 2023
Business mortgages	2,600,000.00	2,600,000.00
Business mortgages, free held by the financier	400,000.00	400,000.00
Total	3,000,000.00	3,000,000.00





# Signatures to the financial statements and the Board of Directors' report

The financial statements and the Board of Directors' report have been signed electronically 10 March 2025 by:

Juhani Kangas, Chair of the Board Pekka Helle, Vice Chair of the Board Yrjö Trög, CEO Tapio Lehti, Board member

Antto Trög, Board member

## **AUDITOR'S NOTE**

Our auditor's report on the conducted audit was issued today.

KPMG Oy Audit firm

Juha Väärälä APA



## To the Annual General Meeting of Norrhydro Group Oyj

## Auditor's Report

#### REPORT ON THE AUDIT OF THE FINANCIAL STATEMENTS.

#### **OPINION**

We have audited the financial statements of Norrhydro Group Oyj (business identity code 2144656-2) for the year ended 31 December 2024. The financial statements comprise the balance sheets, the income statements, cash flow statements and notes for the group and the balance sheets, the income statements and notes for the parent company.

In our opinion, the financial statements give a true and fair view of the group's and the company's financial performance and financial position in accordance with the laws and regulations governing the preparation of financial statements in Finland and comply with statutory requirements.

#### BASIS FOR OPINION

We conducted our audit in accordance with good auditing practice in Finland. Our responsibilities under good auditing practice are further described in the Auditor's Responsibilities for the Audit of the Financial Statements section of our report. We are independent of the parent company and of the group companies in accordance with the ethical requirements that are applicable in Finland and are relevant to our audit, and we have fulfilled our other ethical responsibilities in accordance with these requirements. We believe that the audit evidence we have obtained is sufficient and appropriate to provide a basis for our opinion.

## RESPONSIBILITIES OF THE BOARD OF DIRECTORS AND THE MANAGING DIRECTOR FOR THE FINANCIAL STATE-MENTS

The Board of Directors and the Managing Director are responsible for the preparation of financial statements that give a true and fair view in accordance with the laws and regulations governing the preparation of financial statements in Finland and comply with statutory requirements. The Board of Directors and the Managing Director are also responsible for such internal control as they determine is necessary to enable the preparation of financial statements that are free from material misstatement, whether due to fraud or error.

In preparing the financial statements, the Board of Directors and the Managing Director are responsible for assessing the parent company's and the group's ability to continue as a going concern, disclosing, as applicable, matters relating to going concern and using the going concern basis of accounting. The financial statements are prepared using the going concern basis of accounting unless there is an intention to liquidate the parent company or the group or cease operations, or there is no realistic alternative but to do so.

## AUDITOR'S RESPONSIBILITIES FOR THE AUDIT OF THE FINANCIAL STATEMENTS

Our objectives are to obtain reasonable assurance about

whether the financial statements as a whole are free from material misstatement, whether due to fraud or error, and to issue an auditor's report that includes our opinion. Reasonable assurance is a high level of assurance, but is not a guarantee that an audit conducted in accordance with good auditing practice will always detect a material misstatement when it exists. Misstatements can arise from fraud or error and are considered material if, individually or in the aggregate, they could reasonably be expected to influence the economic decisions of users taken on the basis of the financial statements.

As part of an audit in accordance with good auditing practice, we exercise professional judgment and maintain professional skepticism throughout the audit. We also:

— Identify and assess the risks of material misstatement of the financial statements, whether due to fraud or error, design and perform audit procedures responsive to those risks, and obtain audit evidence that is sufficient and appropriate to provide a basis for our opinion. The risk of not detecting a material misstatement resulting from fraud is higher than for one resulting from error, as fraud may involve collusion, forgery, intentional omissions, misrepresentations, or the override of internal control.



## Auditor's report continues

- Obtain an understanding of internal control relevant to the audit in order to design audit procedures that are appropriate in the circumstances, but not for the purpose of expressing an opinion on the effectiveness of the parent company's or the group's internal control.
- Evaluate the appropriateness of accounting policies used and the reasonableness of accounting estimates and related disclosures made by management.
- Conclude on the appropriateness of the Board of Directors' and the Managing Director's use of the going concern basis of accounting and based on the audit evidence obtained, whether a material uncertainty exists related to events or conditions that may cast significant doubt on the parent company's or the group's ability to continue as a going concern. If we conclude that a material uncertainty exists, we are required to draw attention in our auditor's report to the related disclosures in the financial statements or, if such disclosures are inadequate, to modify our opinion. Our conclusions are based on the audit evidence obtained up to the date of our auditor's report. However, future events or conditions may cause the company to cease to continue as a going concern.
- Evaluate the overall presentation, structure and content of the financial statements, including the disclosures, and whether the financial statements represent the underlying transactions and events so that the financial statements give a true and fair view.

— Plan and perform the group audit to obtain sufficient appropriate audit evidence regarding the financial information of the entities or business units within the group as a basis for forming an opinion on the group financial statements. We are responsible for the direction, supervision and review of the audit work performed for purposes of the group audit. We remain solely responsible for our audit opinion.

We communicate with those charged with governance regarding, among other matters, the planned scope and timing of the audit and significant audit findings, including any significant deficiencies in internal control that we identify during our audit.

### OTHER REPORTING REQUIREMENTS

#### OTHER INFORMATION

The Board of Directors and the Managing Director are responsible for the other information. The other information comprises the report of the Board of Directors and the information included in the Annual Report, but does not include the financial statements or our auditor's report thereon. Our opinion on the financial statements does not cover the other information.

In connection with our audit of the financial statements, our responsibility is to read the other information and, in doing so, consider whether the other information is materially inconsistent with the financial statements or our

knowledge obtained in the audit, or otherwise appears to be materially misstated. Our responsibility also includes considering whether the report of the Board of Directors has been prepared in compliance with the applicable provisions.

In our opinion, the information in the report of the Board of Directors is consistent with the information in the financial statements and the report of the Board of Directors has been prepared in compliance with the applicable provisions.

If, based on the work we have performed, we conclude that there is a material misstatement of the report of the Board of Directors, we are required to report that fact. We have nothing to report in this regard.

#### 11.3.2025

KPMG OY AB Authorised Public Accountants

Juha Väärälä Authorised Public Accountant (KHT)



## LIST OF ACCOUNTING JOURNALS, RECEIPT TYPES AND ARCHIVING METHODS

Journal		Electronic
General ledger		Electronic
Accounts receivable		Electronic
Accounts payable		Printed / Electronic
Payroll accounting		Printed
Financial statements		Separately bound
Balance sheet breakdowns		Separately bound
Note information breakdowns		Separately bound
	Voucher type	Archiving method
Bank vouchers Nordea	460	Printed / Electronic
Sales ledger vouchers	131	Printed / Electronic
Purchase ledger vouchers	232	Printed / Electronic
Purchase ledger vouchers	231	Printed / Electronic
Memo vouchers	460	Printed / Electronic
Pay slips	310	Printed / Electronic
VAT receipts	210	Printed / Electronic
Bank transfers	241	Printed / Electronic

## IN ACCORDANCE WITH SECTION 10 OF THE ACCOUNTING ACT, THE MINIMUM RETENTION PERIODS FOR ACCOUNTING MATERIAL ARE:

records showing the links between them and how they are stored	
based and the types of supporting documents and other accounting	10 years
a list of the accounting records on which the financial statements are	
list of accounting accounts (10 years)	10 years
correspondence relating to transactions forming part of the accounts	6 years
vouchers (6 years)	6 years
accounting	10 years
balance sheet breakdowns	10 years
signed financial statements	10 years

The retention period is calculated from the end of the financial period.



